

PRE-UNI NEW COLLEGE

Head Office: 5 The Crescent, Strathfield NSW 2135 PH: 9746 7000 FAX: 9746 6999 Email: info@newcollege.edu.au Website: nsw.newcollege.com.au / www.cyberschool.com.au

Welcome to Pre-Uni New College Cyberschool!

Cyberschool is a special e-learning website (<u>www.cyberschool.com.au</u>) hosted by Pre-Uni New College and provides the extensive educational services to help students revise their entire Pre-Uni New College class work. **Students can register for their own Cyberschool account to access its services**.

Services vary depending on the course registered, and each service has its due date so students should enjoy all provided services until expiry as there is no extension.

Onc	e registered Year 2 WEMT Course, students can:	Service Found At
~	download <mark>Module Answers</mark> until the last day of next holiday.	MY COURSES > WEMT > <mark>Material & Answer</mark>
~	watch <mark>Video Lessons</mark> for revision within given period.	MY COURSES > WEMT > <mark>Video Lesson</mark>
>	try online quizzes (<mark>S.O.Q</mark>) to revise their module concepts until the last day of next holiday.	
\triangleright	try weekly <mark>Vocabulary Tests</mark> to assess knowledge of the meaning and use of the words until the last day of next holiday.	MY COURSES > WEMT
>	try weekly <mark>Critical Thinking / Problem Solving Homework Questions</mark> for extra practice until the last day of next holiday.	> Online Homework
>	try weekly <mark>S-Maths Homework</mark> to develop strong mathematical skills until the last day of next holiday.	
~	attempt online <mark>Term Test</mark> on Week 8.	Term Test
\checkmark	try <mark>GA Practice for Scholarship Test</mark> and Master 27ES for more practice until the last day of next holiday.	EXTRA RESOURCES > <mark>GA for Scholarship</mark> / <mark>Master 27ES</mark>

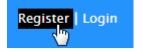
Below is the Overall Cyberschool Service Schedule for 2024 Term 3 Year 2 WEMT Course.

Week	Module Answer Vocabulary Test S-Maths H/W Critical Thinking H/W Problem Solving H/W	S.O.Q	Term	ı Test	Video I	_esson
	Service Start	Service Start	Service Start	Service End	Service Start	Service End
Week 1	20/07/2024				20/07/2024	<mark>12/08/2024</mark>
Week 2	27/07/2024	27/07/2024			27/07/2024	<mark>19/08/2024</mark>
Week 3	03/08/2024				03/08/2024	<mark>26/08/2024</mark>
Week 4	10/08/2024	10/08/2024			10/08/2024	<mark>02/09/2024</mark>
Week 5	17/08/2024				17/08/2024	<mark>09/09/2024</mark>
Week 6	24/08/2024	24/08/2024			24/08/2024	<mark>16/09/2024</mark>
Week 7	31/08/2024				31/08/2024	<mark>23/09/2024</mark>
Week 8	07/09/2024	07/09/2024	07/09/2024	<mark>13/09/2024</mark>	07/09/2024	<mark>30/09/2024</mark>
Week 9	14/09/2024				14/09/2024	<mark>07/10/2024</mark>
Week 10	21/09/2024				21/09/2024	<mark>11/10/2024</mark>
Week 11	28/09/2024				28/09/2024	<mark>11/10/2024</mark>
	Answer, S.O.Q, Waand Problem S and Problem S Frm Test Review will	olving H/W wi	ll be availat	ole until <mark>11^t</mark>	h October 2024	<mark>4</mark> .

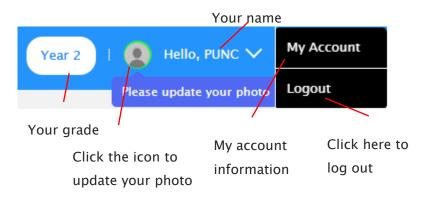
DISCLAIMER: DETAILS OF THE SERVICE SUBJECT TO CHANGE WITHOUT PRIOR NOTICE.

How can I get my Cyberschool account?

- 1. Go to www.cyberschool.com.au.
- 2. Click 'Register' on the top right corner of the main page.



- 3. Enter your student id number, date of birth and email address in the registration fields. Click the 'Submit' button.
- 4. Once you have submitted, you will be given a verification email, where it will contain the activation link.
- Check your email inbox to find the verification email from the Cyberschool team. If you can't find it in your inbox, check the junk folder. It will be there, if so, unmark it as junk.
- 6. Click on the activation link. If the link doesn't work, copy and paste the link into the address bar of your internet browser and press the enter key.
- 7. The link will open a window for password creation (Sign Up) page. Enter your desired password twice in the following fields and click Submit.
- Once registered, you will be logged into the site. The login status bar is located on the top right of the page which looks like Fig 1 below. If you want to log out, click 'Logout'.
- 9. Next time you want to log in, click 'Login' and enter your student number and password.



I forgot my password.

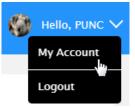
1. Click 'Login' at the top right of the page.



- 2. Click 'Forgot your password?' menu next to the Login button.
- 3. Enter your student id number, date of birth, email address and click 'Submit'.
- 4. Check your email account for your temporary password.
- 5. Log on to the Cyberschool with your temporary password.

How can I change my password?

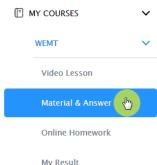
 Log on to the Cyberschool and click 'My Account' on the top right corner of the main page.



- 2. Click 'Change my password' menu and enter new password twice then click 'Submit'.
- 3. A confirmation message will appear.

How to Download Module Answers

1. Go to 'Material & Answer' below 'MY COURSES 1. Go to 'Video Lesson' below 'MY COURSES > > WEMT' on the menu bar.



- 2. [Fig. 1] Click on the answer icon for the desired subject and the file download will start.
- 3. Module Answers will expire at the end of next holiday. Please note the date and remember to access them when available.

How to View the Video Lessons

WEMT' on the menu bar.

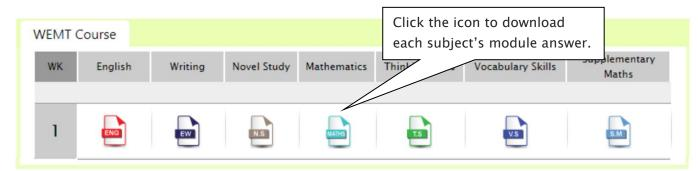
MY COURSES	~
WEMT	~
Video Lesson	
Material & Answer	
Online Homework	
My Result	

2. [Fig. 2] Click on the lesson icon for the desired subject.



3. Each Video Lesson will be available for three weeks from every Saturday for the corresponding module.

[Fig. 1]



[Fig. 2]



What is S.O.Q?

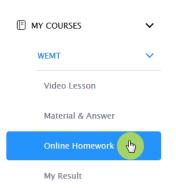
The **S.O.Q** (Special Online Quiz) service will enable students to practise their revision questions online at their own pace.

4 quizzes will be uploaded in weeks **2** (Modules 1&2), **4** (Modules 3&4), **6** (Modules 5&6) and **8** (Modules 7&8) of the course. Each quiz will have 10 Maths, 10 English and 10 Thinking Skills questions. Complete all S.O.Q is strongly encouraged for students, as these quizzes are helpful to build up a solid foundation in each area.

The **Special Online Quiz** will expire at the end of next holiday. Please note the date and remember to access them when available.

How to Do S.O.Q

 Go to 'Online Homework' below 'MY COURSES > WEMT' on the menu bar.



2. [Fig. 1] Click 'Start' button on the subject you want to attempt.

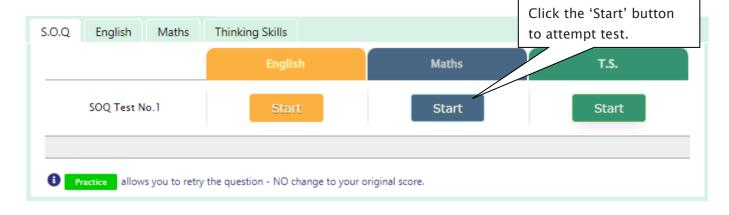
Read the instructions and when you are ready, click 'Start'. The quiz questions will appear on the screen. When you finish all the questions, click the 'Finish' button at the bottom right corner.

3. [Fig. 2] Test results and review service are accessible at 'Online Test' section.

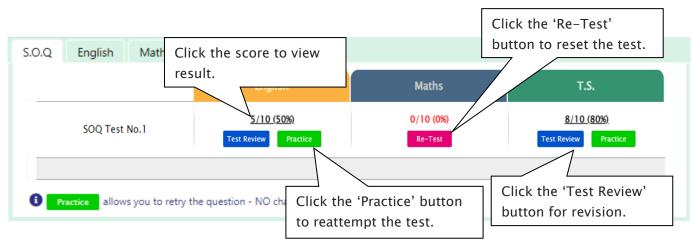
If the test mark is '0', 'Re-Test' button will appear to reset the test.

Reattempting test is available by clicking 'Practice' button next to the 'Test Review'. This will not affect to the original score.

4. [Fig. 3] S.O.Q completion chart will be included on the Term Test Report, so please finish all tests by Week 9 of the term.



[Fig. 2]



[Fig. 3]

	Special Online Quiz				
Subject	No. 1	No.2	No.3	No.4	
English	\odot	÷	÷	\odot	
Mathematics	÷	\odot	٢	٢	
Т.S.	÷	\odot	٢	٢	
Combined Score	٢	\odot	\odot	\odot	

What is Vocabulary Test?

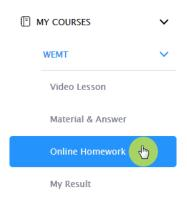
Building a strong vocabulary is critical as it improves all areas of communication and leads them to succeed in future selection tests like OC and selective high school exam. Students with high vocabulary skills tend to have high comprehension scores in English and thinking skills tests.

For these reasons, Cyberschool is offering students the online vocabulary test each week. Students thoroughly study the Vocabulary Skills module during the week and take the test to assess their knowledge of the meaning and use of those words.

The **Vocabulary Test** will expire at the end of next holiday. Please note the date and remember to access them when available.

How to Do Vocabulary Test

 Go to 'Online Homework' below 'MY COURSES > WEMT' on the menu bar.



2. [Fig. 1] Click 'Start' of each module's test.

Read the instructions and when you are ready, click 'Start.' The questions will appear on the screen. When you finish all the questions, click the 'Finish' button at the bottom right corner.

3. [Fig. 2] Test results and review service are accessible at 'Online Test' section as well.

If the test mark is '0', 'Re-Test' button will appear to reset the test.

Reattempting test is available by clicking 'Practice' button next to the 'Test Review'. This will not affect to the original score.

4. Test results and review service are accessible at 'My Result' section as well.

English Maths Thinking Skills Click the 'Start' button to attempt test. Vocabulary Test Vocabulary Start Term 3 Module 1 Vocabulary Test Start

[Fig. 2]

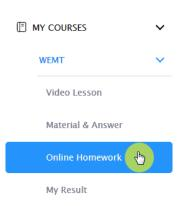
English Maths Thinking Skills Vocabulary Test		Click the 'Practice' button to reattempt the test.
Term 3 Module 1 Voc	Click the score to view	cabul /10.02 A rec Practice
Practice allows you to retry the question	on - NO change to your original score.	Click the 'Test Review' button for revision.

What is CT/PS Homework Question?

For more practice on Critical Thinking and Problem Solving, Year 2 WEMT course students will be able to attempt homework questions (5Q for Critical Thinking and 10Q for Problem Solving) each as a homework every week. The Critical Thinking and Problem Solving Test will expire at the end of next holiday. Please note the date and remember to access them when available.

How to Complete Homework Question

 Go to 'Online Homework' below 'MY COURSES > WEMT' on the menu bar.



2. [Fig. 1] Click 'Start' of each module's test.

- Read the instructions and when you are ready, click 'Start.' The questions will appear on the screen. When you finish all the questions, click the 'Finish' button at the bottom right corner.
- 3. [Fig. 2] Test results and review service are accessible at 'Online Test' section as well.

If the test mark is '0', 'Re-Test' button will appear to reset the test.

Reattempting test is available by clicking 'Practice' button next to the 'Test Review'. This will not affect to the original score.

4. Test results and review service are accessible at 'My Result' section as well.

S.O.Q	English	Maths	Thinking Skills					
Critical T	hinking Home	work	Problem Solving					
				Click t	he 'Start' butt	on	Problem Solving	
				to atte	mpt test.			
	Term 3 P	roblem	Solving Hom	ework Modul	e 1		Start	
_								
Preprint	actice allows y	ou to retr	y the question - NO	change to your or	iginal score.			
[Fig. 2]							ſ	
S.O.Q	English	Maths	Thinking Skills				Click the 'Practice' button	
	hinking Home		Problem Solving	Homework			to reattempt the test.	
	2						Thinking Skills	
				Click the s	score to view			
	Term 3	Proble	em Solving F	result.			1/5 (20%)	
							Test Review Practice	
6 Pr	actice allows y	ou to retr	y the question - NC	change to your or	iginal score.		Click the 'Test Revie	ew'
							button for revision.	

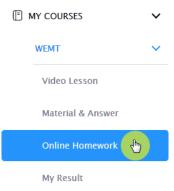
What is Supplementary Maths Homework?

Supplementary Maths (S-Maths) booklet is not taught in class and it is provided as an extra resource for your maths study at home. Each module corresponds to the topics studied in the respective module of the WEMT Maths book. Students are encouraged to complete S-Maths module questions each week to develop a strong mathematical skill.

The **S-Maths** module questions will expire at the end of next holiday. Please note the date and remember to access them when available.

How to Do S-Maths Homework

 Go to 'Online Homework' below 'MY COURSES > WEMT' on the menu bar.



2. [Fig. 1] Click 'Start' of each module's test.

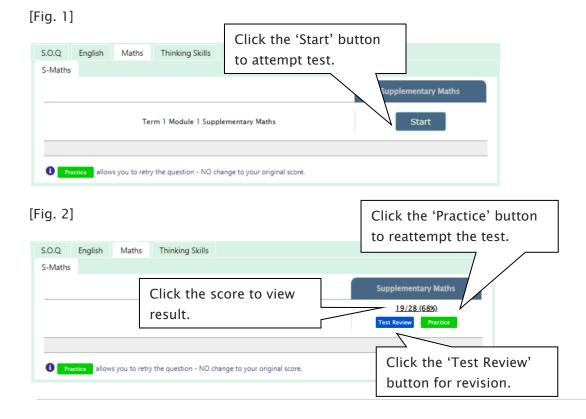
Read the instructions and when you are ready, click 'Start.' The questions will appear on the screen. When you finish all the questions, click the 'Finish' button at the bottom right corner.

3. [Fig. 2] Test results and review service are accessible at 'Online Test' section as well.

If the test mark is '0', 'Re-Test' button will appear to reset the test.

Reattempting test is available by clicking 'Practice' button next to the 'Test Review'. This will not affect to the original score.

4. Test results and review service are accessible at 'My Result' section as well.



26th July 2024

What is the Online Term Test?

Year 2 WEMT course students will take the term tests in week 8 of each term. Term test is for assessment and subsequent reporting — generating valuable feedback for students and parents, this also will be the only indicator of next term's class allocation.

Students must complete <u>all tests</u> within the test opening period as there will be <u>NO catch-up tests</u> available after the test period.

Term test reports will be sent out to the parents by email at the end of the term. The report contains the information about total marks, achievement level (position), comprehensive comments on each test component and students' Special Online Quiz (S.O.Q) scores. Students must complete all S.O.Q by Week 9 to make the scores available on their report.

Students can access the term test review service during the first week of each school holiday period and review the (max 10) Maths and Thinking Skills term test questions they missed. They are encouraged to revise all questions it provides and build up a solid foundation before their next term's studies.

How to Complete the Online Term Test

1. Go to 'TERM TEST' on the menu bar.

MY PROGRESS	
MY COURSES	>
EXTRA RESOURCES	>
MY PAGES	>
🗊 TERM TEST 🔚	

- 2. [Fig. 1] You will then see the test subjects and start buttons like below. Click 'Start' button to begin the test. Read the test instruction and when you're ready, click 'Start' at the bottom of the screen.
- 3. Read each question carefully and show your answer using the mouse.
- 4. When you completed the test, click 'Finish' button at the bottom right corner.

